

INTRODUCTION

- Thank you for purchasing electronic dart game. Read this manual carefully and familiarize yourself with the dart game before you use it.
- This user's manual is printed for Model **88/100/120/120A**, The • Model **120/120A** has 25 game series, Model **100** has 20 game series, and Model **88** has 16 game series.
- Model 88 games: 301 to 1001, High Score, Count up, Random
 Shot, Under, Over, Clock 1, 9 Lives, Best Ten, Cricket, Cut-Throat Cricket, Halve It, Follow the Leader, Scram, Soccer and Free.
- Model **100** games: Model **88** pluses Count Down, Clock 2, Killer • and Billiards (9 ball).
- Model **120/120A** games: Model **100** pluses Clock 3, English • Cricket, All 51 by 5, Shanghai and Snooker.

	Games	88	100	120	120A
1.	'01	· ·	•		•
2.	High score		•		•
3.	Count Up		•		•
4.	Random shoot		•	•	•
5.	Under	•	•	•	•
6.	Over	•	•	•	•
7.	Count Down		•	•	•
8.	Clock 1		•	•	•
9.	Clock 2			•	•
10.	Clock 3			•	•
11.	lives	•	•	•	•
12.	Best ten	•	•	•	•
13.	Cricket	•	•	•	•
14.	English Cricket			•	•
15.	Cut-Throat	•		•	•
16.	Halve it		•	•	•
17.	All 51 by 5			•	•
18.	Follow the Leader	•		•	•
19.	Shanghai			•	•
20.	Scram	•	•	•	•
21.	Killer			•	•
22.	Soccer		•	•	•
23.	Billiard 9 ball		•	•	•
24.	Snooker			•	•
25.	Free	•	•	•	•
	Adapter		•		•
	6 darts	•	•	•	•

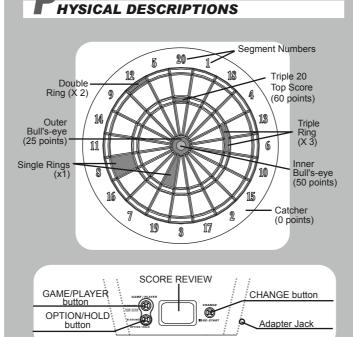
QUICK SET UP INSTRUCTIONS

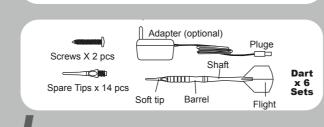
1. Install 3 AA batteries to the battery holder or Insert an adapter into an electric outlet then insert the Plug into the jack on the right side of the dartboard.

- 2. Press any button to stop the LCD auto-test scanning.
- 3. Press Game button to select a desired game series, and press Option to select a desired game option.
- 4. Press Change button to confirm the game and option setting and change to the next setting panel.
- 5. Press Option button to choose single, double or triple IN option, press Change button to confirm the IN option. Press Option button to select single, double or triple OUT then press Change button to confirm OUT options for '01 games only.
- Press Player button to choose 1 to 8 players or 2 teams.
 Press Change button to start the game.
- Press Change button to start the game.
 Press Change button after each round for player change.
- Press and hold II >RE-START button for 2 seconds to re-start a new game.

SAFETY NOTICE

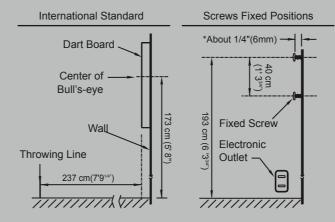
- 1. This game is designed for soft-tipped darts only, the steel-tipped dart will damage the dartboard.
- 2. Darts are an adult game. Includes functional sharp points/edge, children should play with adult supervision.
- 3. Always pay attention to the game; never throw a dart without first looking to make sure the playing area is clear.
- 4. This device includes small parts and is not intended for children under 3 years old.
- This device can be used either batteries or a transformer, the optional transformer shall be with 9V DC/500mA output.
- 6. The attached transformer is not a toy.
- Disconnected the device from the transformer before cleaning.





NSTALLATION

- Select a suitable location that complies the international standard for height and distance shown in the figure, and be sure the cable length of the adapter is long enough to extend from the dartboard to an electrical outlet.
- Drill the upper screw hole at a height of 6' 3 ⁷/₈" (193cm) from the floor, and the lower screw is 1' 3 ³/₄" (40cm) below the upper screw vertically.
- 3. Hang the dartboard securely on the 2 screws. Pull on the dartboard to be sure that it is hung securely before letting go of the dartboard.
- 4. The 2 fixed screws should be no longer than 6mm in length from screw gaps to the wall to avoid damaging the inner circuit, and to fix the dartboard firmly.



BUTTON OPERATIONS

The dartboard has 3 buttons with different functions as following:

Buttons	Set Up A Game	Plays A Game
CHANGE >RE-START	Confirm the setup.	Change to next player. Restart a new game.
GAME/PLAYER Score Review II>Game Review II>DELETE	Game/Player options. - - -	- Auto-scrolling players' scores. Game review, Delete the current dart's score.
OPTION/HOLD	Double/Triple In/Out Sound On/Off.	To freeze/unfreeze the dartboard Sound On/Off.

REMARK:

• Without II >: Press the Button.

- II > Game REVIEW: Hold the button after score review.
- With II >: Press and hold for 3 seconds.

LCD DISPLAY:

The LCD display is divided into 3 portions, each portion has different means for different games. The mark "##" means a number for score, lives or marks.



Α.

- 1. ##: Current player's score.
- 2. -##-: Target number for the current player.
- 3. L or H ##: Leader's score for OVER & UNDER.
- 4. Pit# or bAt#: Pitcher turn or Batter's turn.
- 5. P#F# or t#F#: P4F1 means Player 4 wins the game. "t" for Team.
- 6. 2 to 7 (for snook): Target number is any one of 2, 3 4, 5, 6 or 7 numbers.
- 7. 15-E, niCE, #bAS, HonE (for Baseball):
 Target number is among 15 to 20 and bull's-eye; Nice, Base number, Home run.

В.

- 1. -##-: The target number for the current player.
- 2. ##H# (Ludo game): The current player hits ## can kill player #.
- 3. ##H (21 POINTS): The highest score (below 21 points) in the
- round.
- 4. r-#: The number(#) of round(r).
- 5. db or bE(Soccer): Instruct the player shall hit double ring or bull's-eye for Soccer.
- 6. 1 to 5 (Bingo): Target number is any one of 1, 2, 3, 4, or 5.
- 7. ##: The team's score for Baseball and Penny.
- 8. Ho # or #H: Hole 1, 2...etc. 1, 2, 3...etc. Hole for Golf.
- 9. ##dt (for Free): Residual darts.

C.

- 1. ##: Next player's score.
- 2. -##: Next player's target number.
- 3. #L: Current player's Lives (marks).
- 4. I, **n** and **#**P: Indication of the runners on the bases, " 🛱 " for 1st base, " 🛱 " for 2nd base and " 🛱 " for 3rd base, and the residual players of the batter team.
- bE-#: The residual bull's-eye to be hit by the pitcher (English Cricket).

B+C:

- 1. SCORE CRICKET & CUT-THROAT CRICKET:
- The close status of each number is displayed on the bottom rows displays for the current player.



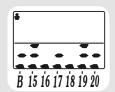
- The middle mark lights to indicate the current player has no dart on the number.
- The lower 3 marks indicate the current close status.
- The upper left mark lights to indicate a player has closed the number at least.
- The top mark lights to indicate the number has been closed by all other players, and the current player cannot get points from this number after he/she closed the number.

2. NO SCORE CRICKET, SCRAM (7t), PENNY:

- : One mark
- = : 2 marks.
- ≡ : 3 marks.

3. SCRAM 21 Target:





GAME RULES SOME GENERAL DART RULES

- 1. A round (turn) shall consist of 3 darts. Any dart bouncing off, or falling out of the dartboard shall not be re-thrown. The current player has to remove the darts from the dartboard.
- 2.All players throw in sequence. To decide the throwing sequence by throwing the Bull, the player throwing closest the bull's-eye shall throw first.
- 3. The singles shall score as the face number of the segment, the double (or triple) rings shall score double (or triple) the segment number, the outer bull shall score 25 points and the inner bull shall score 50 points (double 25).

'01 GAMES: 301, 501... to 1001 (A01)

- 1. Each player starts at a beginning score of 301, 501...901 or 1001. The object of the game is to reduce each round's score from the beginning score. When the player reaches zero exactly, they finish the game.
- 2.The round is a BUST (display buSt) when a player throws a dart resulting a score higher than the residual score that can not reach a zero score exactly. It will stop the current round and return the player's score to the last round's score of the current player.
- 3. There are variety In/Out options in each '01 game:
- a). DOUBLE/TRIPLE IN

The player must hit a number in the double/triple ring or the inner bull's-eye to start the game.

 b). DOUBLE/TRIPLE OUT
 The player must hit a number in the double/triple ring or the inner bull to get the score to zero exactly and finish the game. It will be a bust round when the player's score falls to 1 point under the double out option status.

HIGH SCORE: 6-15rd

- 1. The object of this game is to get highest total score.
- 2. First, preset a round number. The dartboard will compare result of the player in a loop automatically after the last player throws the 3rd dart in the final preset round.

COUNT UP (C-Up): 100, 200 ...to 900

- 1.Each player starts the game with 0 points and adds to their score with each scored dart.
- 2. The first player to reach or go over the preset target score wins the game.

LLUINUNIU DHNI DU

RANDOM SHOOT: 6-15 Round

1. The object of Random Shoot is to hit the segment that the dartboard issues automatically. It will score points as follows when the player hits the issued number:

4403002662 20110406 n3 EN

SEGMENT	SINGLE	DOUBLE	TRIPLE	E25	E50
POINTS	1	2	3	3	5

2. The player with the highest score wins the game.

Under (Ldr): Leader option

- The object of this game is for players to take turns shooting for a 3-dart score that is equal to or lower than the "Leader's Score". Each player starts with 7 lives, and the last player alive wins the game.
- Your score will become the new leader's score and you do not lose a life when your score after a round is equal to or lower than the previous leader's score. If it is not, you will lose a life.
- The previous leader has the right to re-issue a new leader's score and does not lose any lives, although the new leader's score is higher than the previous leader's score.
- 4. Each missed dart counts as the top score of 60 points.

Under: Con (Continue)

At the Continue option of the under game, the leader will also lose a life when he/she has a score in a round that is over the leader's score (it is scored by himself), and the leader's score remains at the lowest value. It can be changed to a lower score only.

Over: Ldr (Leader)

- 1. The object of this game is for players to take turns shooting for a 3-dart score that is equal or higher than the "Leader's Score".
- 2. Each player starts with 7 lives, and the last player alive wins the game.
- Your score will become the new leader's score and you do not lose a life when your score of a round is equal or higher than the previous leader's score. Otherwise, you will lose a life.
- 4. The previous leader has the right to re-issue a new leader's score and does not lose any lives, although the new leader's score is lower than the previous leader's score.

Over: Con (Continue)

With the "Con" option of the Over game, the leader will also lose a life when he/she has a score in a round that is lower than the leader's score (it is scored by himself), and the leader's score is kept at the Highest value always. The score can only be increased.

COUNT DOWN (C-dn): 100, 200 ... to 900

1. Each player starts the game with the preset target points (100 to

900) and deduces from their score with each scored dart. 2. The first player reaches zero or below zero points wins the game.

CLOCK 1 (AROUND THE CLOCK): ---, -2-, -3-

- 1. The object of this game is to hit each number one time from 1 through 20 in sequence, then the bull's-eye. After hitting the number in play, the player may proceed to the next number. The first player to reach the bull's-eye wins the game.
- 2. There are 3 options for this game:
- a). "---": All doubles and triples count as singles.
- b). "-2-": Each player must hit each double number one time.
- c). "-3-": Each player must hit each triple number one time.

CLOCK 2: ---, -2-, -3-

The object of this game is to hit each number from 20 through 5 one time in clockwise in sequence, then the bull's-eye. The player numbers in sequence are 20, 1, 18, 4, 13, 6, 10, 15, 2, 17, 3, 19, 7, 16, 8, 11, 14, 9, 12, 5 and Bull's-eyes, after hitting the number in play, the player may proceed to the next number. The first player to reach the number 5 and then hit the bull's-eye wins the game.

CLOCK 3: ---, -2-, -3-

The object of this game is to hit each number one time from 20 through 1 one time in revise-clockwise in sequence, then the bull's-eye. The player numbers in sequence are 20, 5, 12, 9, 14, 11, 8, 16, 7, 19, 3, 17, 2, 15, 10, 6, 13, 4, 18, 1 and the BE, after hitting the number in play, the player may proceed to the next number. The first player to reach the number 1 and then hit the bull's-eye wins the game.

9 LIVES: 3-9LF (lives) Options

- 1. The game plays numbers 1 through 20 and bull's-eye in a sequence loop.
- 2. Each player starts with the preset lives (3 to 9).
- 3. Each player shall hit the target number one dart in each round. The player will lose a life if all 3 darts missed.
- 4. The last player remaining alive is the winner.

Best Ten: ---, -2-, -3-, -E- Options

- 1. The object of the game is to keep track of the best of 10 darts at a number issued by the dartboard.
- 2. Select a ---, -2-, -3- or -E- first, the symbol of "---", "-2-" or "-3-" indicates whole segments, double ring or triple ring of the issued number to be thrown by all players through the round. You can have a practice of the bull's-eye when you select "-E-".
- 3. The dartboard issues a random number at the beginning of the game. All players must continue to throw 10 darts in a round on the target segment of this number.
- 4. The player with highest points wins the game after all players have thrown 10 darts.

SCORE CRICKET (SUPER CRICKET)

- The object of Score Cricket is for each player/team to "close" each number from 15 through 20 plus the bull's-eye. The target number can be hit in any order. The first player/team to "CLOSE" all numbers and the bull's-eye, and to be even or ahead on points wins.
- 2. A player closes a specific number or the bull's-eye by hitting 1 triple, 1 double plus 1 single, or 3 singles. The outer bull is considered a single and the inner bull is a double.
- 3. The player to "close" a specific number "owns" the number and can score points on this number until all of the players also close it.

NO SCORE CRICKET

The game of No Score Cricket is simpler than Score Cricket. The object of this game is to only "Close" the numbers 15 through 20, plus the bull's-eye. The first player to close all the target numbers wins the game. There is no need to compare the scores.

Cut-Throat Cricket

- The game plays the same as Score Cricket, except that when a player closes a number, the score for all further hits to that number are given to the opponents with that same number open. The first player with all his/her numbers closed and lowest scores wins.
- All the displays for Cut-Throat are the same as the Score Cricket game.

ENGLISH CRICKET: (---, 2 PLAYERS OPTION)

- 1. This game is for 2 players only, one player acts as the pitcher and another one is the batter. The pitcher's object is to cumulate 9 wickets as soon as possible to stop the batter from getting more scores and the batter's object is to get as many scores as possible before the pitcher accumulates 9 wickets.
- The pitcher's (Pit 1 or 2) target is the bull's-eye. Each hit of the outer bull counts as 1 wicket, the inner bull's-eye counts as 2 wickets, other numbers are in-effect.
- 3. The batter (bAt 1 or 2) can throw any number (doubles and triples count). The score counts only when the total score per round is over 40 points; for example 46-40=6 points, the total score is less than 40 counts as 0 points.
- 4. The score round is finished when the pitcher cumulates 9
- wickets. 5. The game ends when 2nd score round is finished.

Halve It (HALF): rAn (Random)

- 1. The dartboard issues a random number automatically at the beginning of each round.
- The issued number does not change during the entire round. All players can continue to hit their 3 darts on this segment to cumulate their score. Doubles and triples count.
- 3. A player's score will be automatically cut in half if he/she does not hit the issued number with at least one of the 3 darts per round. But if one or more dart(s) hit the catcher, the player must press the CHANGE button, the score will be cut in half.
- 4. The dartboard will re-issue a random number for each round, and the game progresses until the last player throws the 3rd dart in the 7th round.

Halve It (HALF): 12 Round

The game is played with the same format as random Halve It, except that the dartboard issues fixed numbers of 12, 13, 14, db, 15, 16, 17, tr, 18, 19, 20, and -bE- for each round in sequence, for a total of 12 rounds.

ALL 51 BY 5: 31, 41 ... to 91

- 1. The object of the game is to reduce each round's score from the preset score of 31, 41, 51...or 91.
- The total points for each round must be divisible by 5 to receive any score. For example, if a player gets 25 points on a round, the score is 5 (25÷5=5).
- 3. Any round score not divisible by 5 is not counted. If any one of the 3 darts miss it is counted as a no score.
- 4. The round is a "buSt" when a player gets a score higher than the residual score that can not reach a zero score exactly.
- 5. The first player that reaches zero exactly is the winner.

Follow the Leader (Ldr: Leader option)

- 1. The object of this game is to hit on a "Target Number" which is issued by the "leader". The single, double and triple are differenttarget numbers.
- Each player starts with 7 lives, and the last player alive wins the game.
 Establishing the leader and starting the game:
- a). The dartboard will issue a random number as the first target number.
- b). Each player shoots a dart in sequence until one hits on the random number and becomes the first leader.
- 4. The player shall hit on the target number with at least one of the 3 darts per round, otherwise the player will lose one life.
- 5. You will become a new leader, and without losing a life, if you hit on the target number, and you have to issue a new target number by hitting a dart on the score area again.
- 6. The previous leader has the right to re-issue a new leader's target number and does not lose any lives, although the new leader's target number is different from the previous leader's score.
- 7. The dartboard also displays "1-3" target number automatically after pressing the Change button if a layer hits on the target number and becomes a leader, but misses all residual darts during his/her round.

Follow the Leader: Con (Continue)

The game is played with the same format as the Leader option, except the leader also has to hit on the target number if all other players do not hit on the target number after a round, otherwise he/she will also lose a life. The game always "Continues" on the same target number until one player hits on this target number, then it can be changed to a new target number.

Shanghai I

- 1. This game plays numbers of 1 through 7 in sequence.
- 2. Players take turns throwing in 1 at the 1st round, then 2 in the 2nd round, and so on to 7 in the 7th round.
- 3. The player with the highest score wins the game after the last player throws the 3rd dart in the 7th round.

Shanghai II

The game plays by the same format as Shanghai I, except that a player can win instantly in any three dart round by hitting a single, double and triple, in any order, during play.

Shanghai III

- 1. Players take throwing at numbers 1 through 20 in sequence.
- 2. Each player starts on number 1. After hitting number 1, then shoot for number 2, and so on.
- 3. A player can win instantly by hitting a single, double and triple, in any number order, during a round.
- 4. The player with the highest score after the last player throws the 3rd dart in the 7th round, or the first player to reach and hit 20 wins.

Scram: 21t (21 Targets)

- 1. The game plays all the numbers, 1 through 20 and the bull's-eye.
- 2. The task for the Scorer is to score as many points as possible by
- hitting any one of the numbers. The stoppers' task is to hit each
- number 1-20 and the bull's-eye one time in any order. 3. The Scorer round is finished when all numbers are erased.
- 4. The one with the highest score wins the game.

Scram Cricket: 7t (7 targets)

inner bull is a double.

plaver's number.

preset number of lives.

Killer: dbL (double ring)

and then he/she becomes a killer.

Killer: 3-7LF (Lives)

remaining "alive" is the winner.

 The game plays the same as Scram, except that the game uses the cricket numbers 15 to 20 and the bull's-eye. Each must be hit three times to erase the number.
 Stoppers erase a specific number by hitting 1 triple, 1 double plus

1. The object of the game as the name suggests is to "kill" the

must have a different number except bull's-eye.

lose one life if a player hits his/her own number.

opponents' lives before your own is eliminated. The last player

2. At the beginning of the game, each player should throw one dart

3. Each player has to hit his/her own number to add 1 life each hit. A

player may add one life to another player by throwing another

4. Every player must make himself/herself a killer by cumulating the

5. A killer may lose the title of killer if other killers hit his/her number,

but he/she can become a killer again if he/she can reach the

1. A player must hit the "double ring" of his/her own number once,

3. A killer is always a killer unless he/she loses all lives and is out.

2. The killer also must hit the "double ring" of the opponents' numbers

to kill their lives. The killer may kill himself/herself by accident and

preset lives (3 to 7) firstly, then he/she can kill the opponents. The

symbol of " $\equiv \#\# \equiv$ " displayed to indicate that this player is a killer.

with the opposite hand to select his/her own number. Every player

1 single, or 3 singles. The outer bull is considered a single and the

SOCCER: 6-15rd (Round)

- The object of the SOCCER game is to take possession of the ball by a hit of the bull's-eye (bE) firstly, then take a kick for a goal by hitting any double segment except the inner bull's-eye to get as many as possible to accumulate a high score.
- The player can continue to hit any double segment to get a score until another player takes possession of the ball by hitting the bull's-eye. Each hit of a double segment scores 1 point.
- 3. The player with the most scores wins the game after the game is over.

Billiards (9 Ball): 4-13 points Option

- 1. The object of this game is to hit as many "No. 9 balls" as possible to accumulate a score to the preset points.
- 2. All players throw numbers 1 through 9 in sequence in a loop. Each hit of the number moves to the next number. Nos. 1, 2,..., 8 are 0 points, only a hit of the No. 9 results in 1 point, then hit from No. 1 again in loop.
- The game is not limited to 3 darts per round. The current player can continue to throw darts if he/she can hit each target number in play with each dart.
- 4. The current player's round will end and change to the next player when the player suspends a hit of the number in play after his/her 1st hit.

SNOOKER: (---, 2-8 PLAYER OPTION)

- The game of this object is to cross hit one red ball in order then any one of the 6 color balls and so on to get score. The color balls from 2 to 7 shall be hit in sequence after the player hited the last red ball (bull's-eye) and a color ball. The player with highest points wins the game when game ends.
- 2. Red Balls: 8, 9, 10...20 & Bull's-eye. It shall be hit in order, each hit of a red ball in play gets 1 point.
- 3. Color Balls: 2, 3, 4, 5, $\hat{6}$ and 7. Each hit of color ball counts the same face value of the ball.
- 4. The game does not limit 3 dart per round, the current player can continue to throw darts as many as if he/she can continue to hit the number in play.
- 5. It will stop the current player's round and change to the next player in the following status:
- a). The player misses all 3 darts at the beginning of the round.b). The player suspends a hit of the number in play after his/her 1st hit.


Free

- 1. This game allows players to throw 10, 20 or 30 darts per round and to get the highest scores.
- 2. This game plays all the numbers, and the bull's-eye, doubles and triples count.
- 3. The player has the highest score wins the game.

ROUBLE SHOOTING

Check the following before taking the unit in for repairs:

PROBLEMS	CHECK ITEMS	REMEDY
No power or displays	Does the plug insert into the jack and the adapter insert into the electrical outlet securely?	Re-install it again.
Irregular		Pull the plug from the jack and wait for about 2 seconds, then insert the plug into the jack again.
Displays "Stuc" and sounds "Stuck"		Remove the darts from the dartboard.
Broken dart tips		Open the bottom cover of the dartboard with a screw driver, push out the broken tips from the back side of the target segment. Never attempt to open electronic circuits. (Illustration below)



Unscrew the bottom case of the dartboard and open it.

Clamp the broken tip with a needle-nose players, then push the tip out from the back side to the front side.

You can help protect the environment! Please remember to respect the local regulations: hand in the non-working electrical equipments to an appropriate waste disposal center.

Take out the batteries before scrapping the product.

